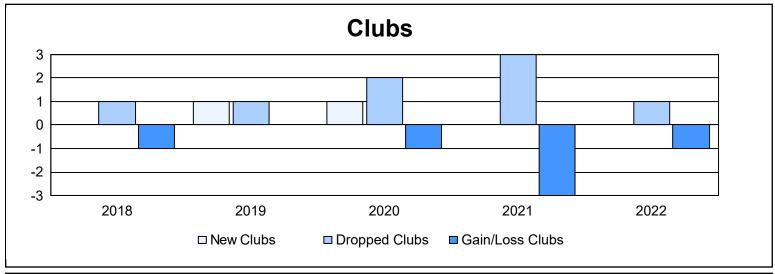
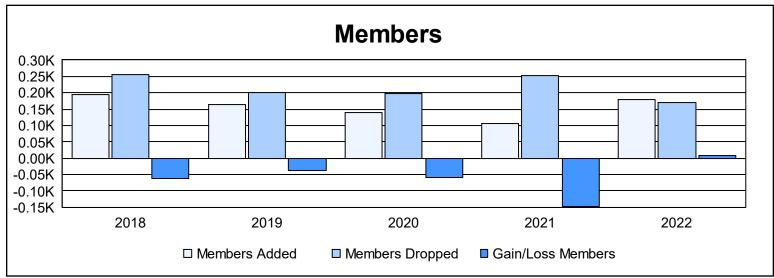
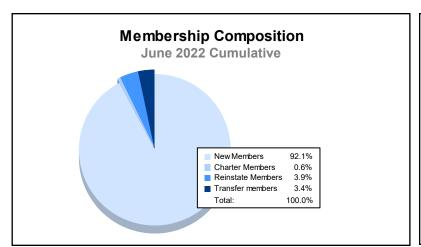
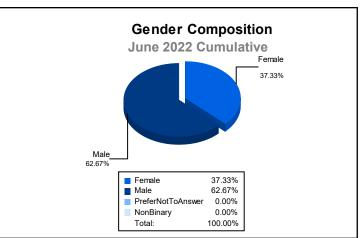
District 22 W As of June 2022 Cumulative

Year	New Clubs	Dropped Clubs	Gain/ Loss Clubs	New Members	Charter Members	Reinstate Members	Transfer Members	Total Member Added	Total Members Dropped	Gain/ Loss Members
2017-2018	0	1	-1	180	0	2	12	194	257	-63
2018-2019	1	1	0	114	26	8	16	164	202	-38
2019-2020	1	2	-1	80	41	2	16	139	198	-59
2020-2021	0	3	-3	78	11	7	9	105	252	-147
2021-2022	0	1	-1	164	1	7	6	178	169	9
Average	0	2	-1	123	16	5	12	156	216	-60









MBR0065 Page 2 of 2 9/12/2022 2:34:29PM